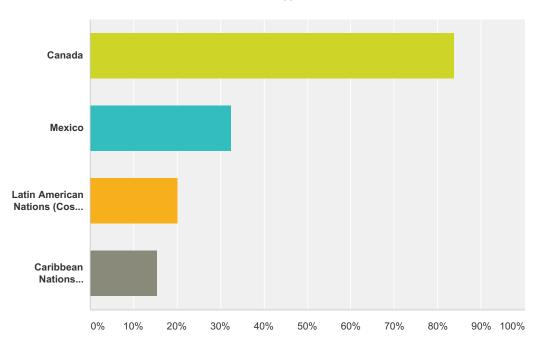
Q1 Which of these countries/groups of countries in North America, excluding the U.S., are among your TOP 5 OVERALL for sales/credit-granting activity?

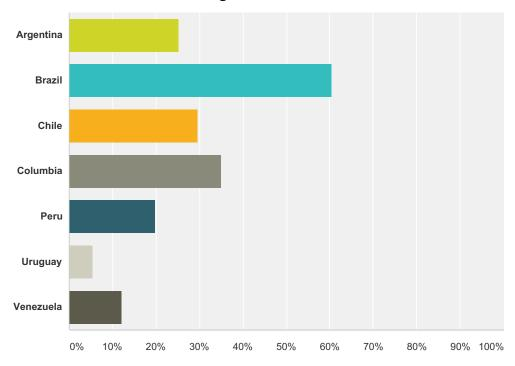




Answer Choices	Responses	
Canada	83.94%	162
Mexico	32.64%	63
Latin American Nations (Costa Rica, Panama, Honduras, etc.)	20.21%	39
Caribbean Nations (Dominican Republic, Jamaica, etc.)	15.54%	30
Total Respondents: 193		

Q2 Which of these countries in South America are among your TOP 5 OVERALL for sales/credit-granting activity?

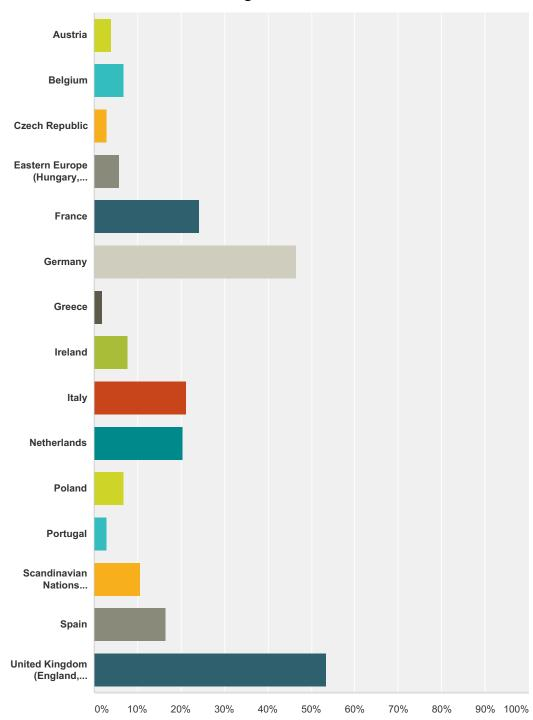
Answered: 91 Skipped: 134



Answer Choices	Responses	
Argentina	25.27%	23
Brazil	60.44%	55
Chile	29.67%	27
Columbia	35.16%	32
Peru	19.78%	18
Uruguay	5.49%	5
Venezuela	12.09%	11
Total Respondents: 91		

Q3 Which of these countries in Europe are among your TOP 5 OVERALL for sales/credit-granting activity?

Answered: 103 Skipped: 122

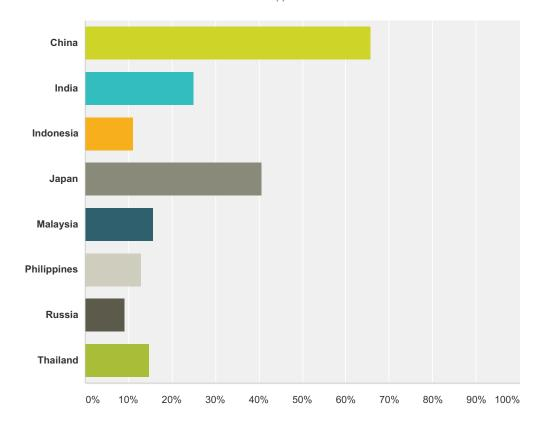


Answer Choices	Responses	
Austria	3.88%	4
Belgium	6.80%	7
Czech Republic	2.91%	3
Eastern Europe (Hungary, Romania, Ukraine, etc.)	5.83%	6
France	24.27%	25

Germany	46.60%	48
Greece	1.94%	2
Ireland	7.77%	8
Italy	21.36%	22
Netherlands	20.39%	21
Poland	6.80%	7
Portugal	2.91%	3
Scandinavian Nations (Denmark, Sweden, etc.)	10.68%	11
Spain	16.50%	17
United Kingdom (England, Scotland, Wales, etc.)	53.40%	55
al Respondents: 103		

Q4 Which of these countries in Asia are among your TOP 5 OVERALL for sales/credit-granting activity?

Answered: 108 Skipped: 117

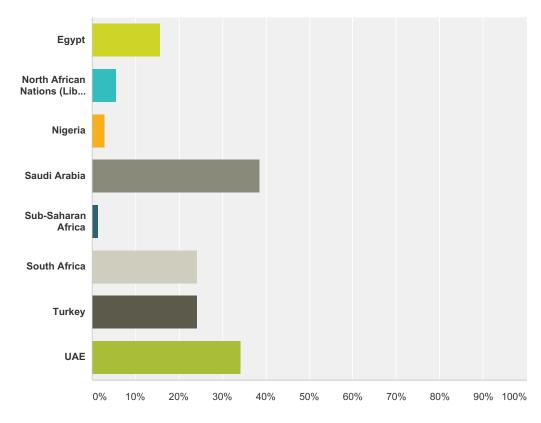


Answer Choices	Responses	
China	65.74%	71

India	25.00%	27
Indonesia	11.11%	12
Japan	40.74%	44
Malaysia	15.74%	17
Philippines	12.96%	14
Russia	9.26%	10
Thailand	14.81%	16
Total Respondents: 108		

Q5 Which of these countries in the Middle East or Africa are among your TOP 5 OVERALL for sales/credit-granting activity?

Answered: 70 Skipped: 155

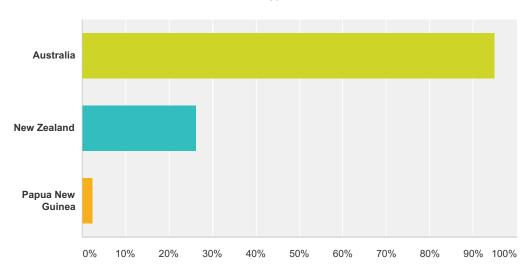


Answer Choices	Responses	
Egypt	15.71%	11
North African Nations (Libya, Morocco, etc.)	5.71%	4
Nigeria	2.86%	2
Saudi Arabia	38.57%	27

Sub-Saharan Africa	1.43%	1
South Africa	24.29%	17
Turkey	24.29%	17
UAE	34.29%	24
Total Respondents: 70		

Q6 Which of these countries in Oceania are among your TOP 5 OVERALL for sales/credit-granting activity?.

Answered: 80 Skipped: 145



Answer Choices	Responses
Australia	95.00% 76
New Zealand	26.25% 21
Papua New Guinea	2.50% 2
Total Respondents: 80	

Q7 What emerging or non-traditional market(s) are you targeting most to sell/grant credit in more going forward (if applicable)?

Answered: 62 Skipped: 163

Q8 Thank you for your participation. Please help us continue to serve you better by providing your name and email address.

Answered: 223 Skipped: 2

swer Choices	Responses	
Name:	100.00%	223
Company:	0.00%	(
Address 1:	0.00%	(
Address 2:	0.00%	(
City/Town:	0.00%	(
State/Province:	0.00%	
ZIP/Postal Code:	0.00%	
Country:	0.00%	
Email Address:	100.00%	22
Phone Number:	0.00%	